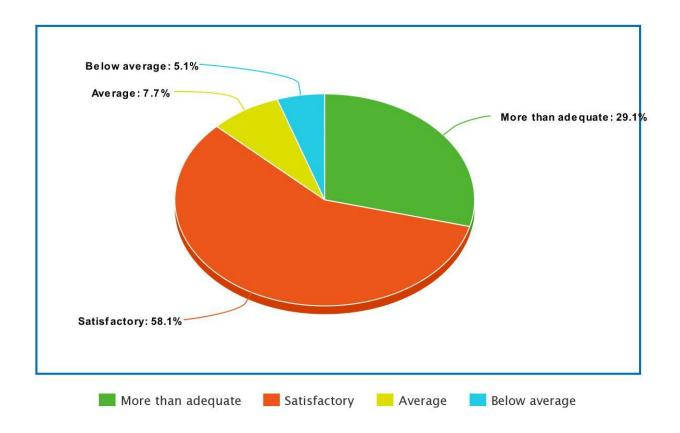
Parents' Feedback 2019-20

Feedback regarding Department

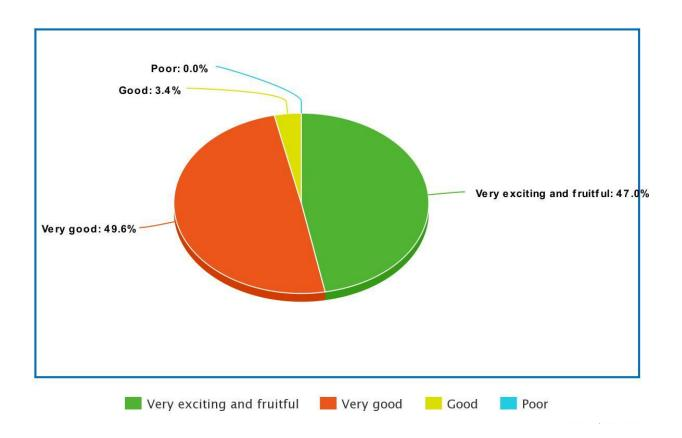
A. Number of teaching faculty



- More than adequate: 29.1%
- Satisfactory: 58.1%
- Average: 7.7%
- Below average: 5.1%

Feedback regarding Department

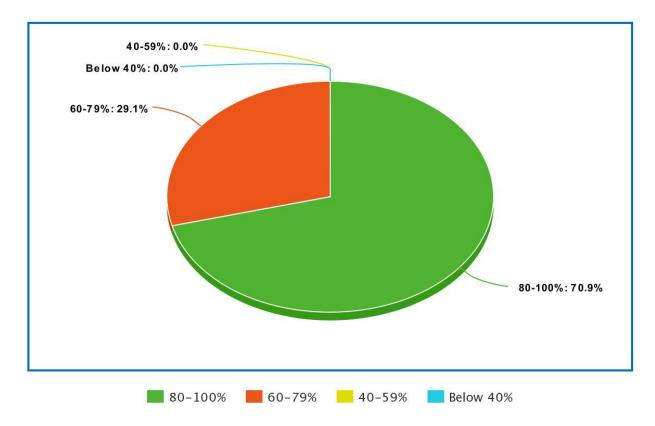
B. Teaching received from the teachers



- Very exciting and fruitful: 47.0%
- Very good: 49.6%
- Good: 3.4%
- Poor: 0.0%

Feedback regarding Department

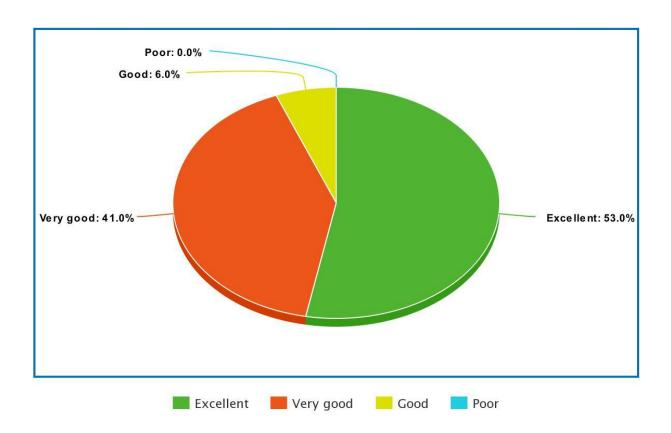
C. Coverage of the syllabus



- 80-100%: 70.9%
- 60-79%: 29.1%
- 40-59%: 0.0%
- Below 40%: 0.0%

Feedback regarding Department

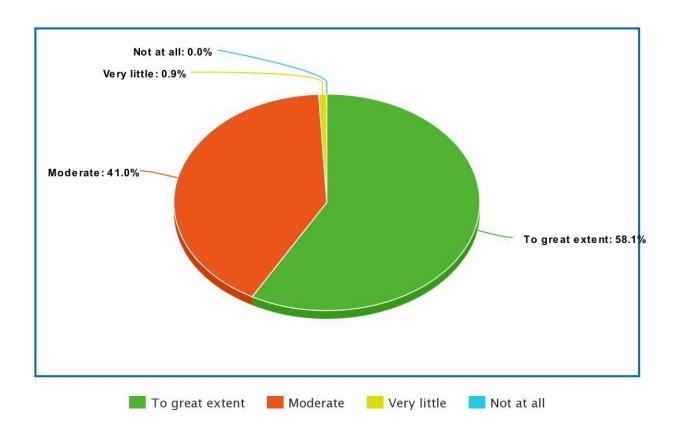
D. The teacher's approach to teaching



- Excellent: 53.0%
- Very good: 41.0%
- Good: 6.0%
- Poor: 0.0%

Feedback regarding Department

E. Innovative teaching learning process



- To a great extent: 58.1%
- Moderate: 41.0%
- Very little: 0.9%
- Not at all: 0.0%

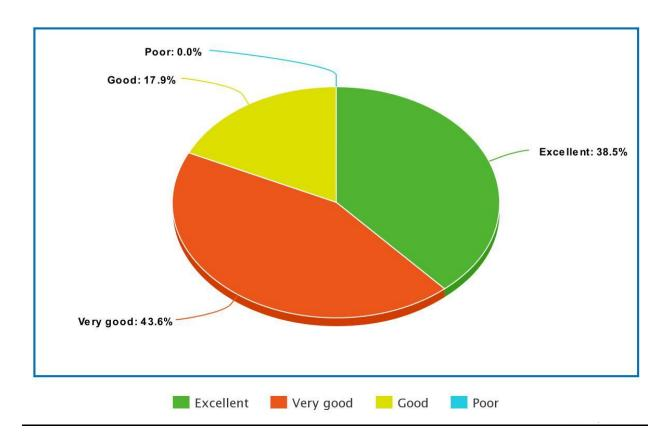
Feedback regarding Department

F. Motivation from the teachers



- Excellent: 67.5%
- Very good: 29.1%
- Good: 3.4%
- Poor: 0.0%

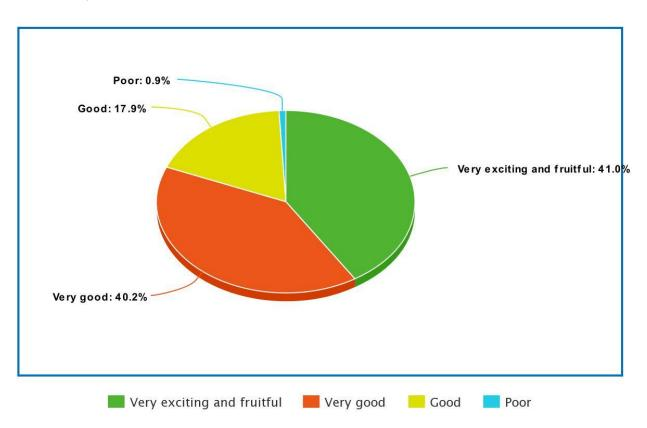
Feedback regarding Department



G. Laboratory facilities of the department

- Excellent: 38.5%
- Very good: 43.6%
- Good: 17.9%
- Poor: 0.0%

Feedback regarding Department

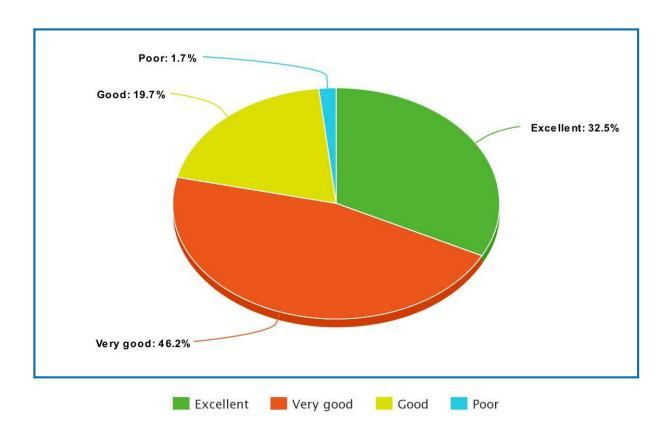


H. Subject related field-work conducted

- Very exciting and fruitful: 41.0%
- Very good: 40.2%
- Good: 17.9%
- Poor: 0.9%

Feedback regarding College

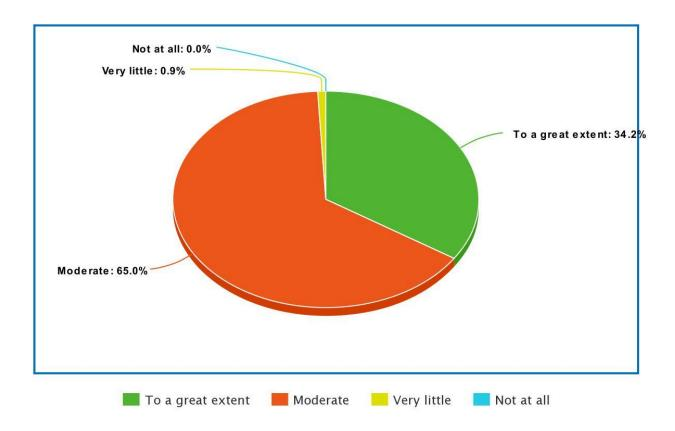
A. Assistance from the college office



- Excellent: 32.5%
- Very good: 46.2%
- Good: 19.7%
- Poor: 1.7%

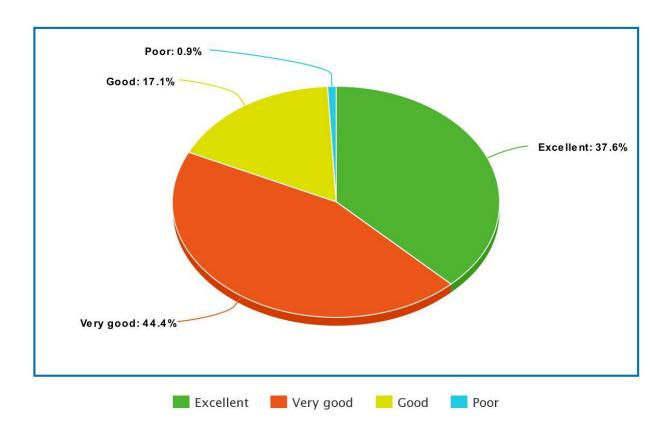
Feedback regarding College

B. Digitisation of overall system



- To a great extent: 34.2%
- Moderate: 65.0%
- Very little: 0.9%
- Not at all: 0.0%

Feedback regarding College



C. Availability of books in library

- Excellent: 37.6%
- Very good: 44.4%
- Good: 17.1%
- Poor: 0.9%

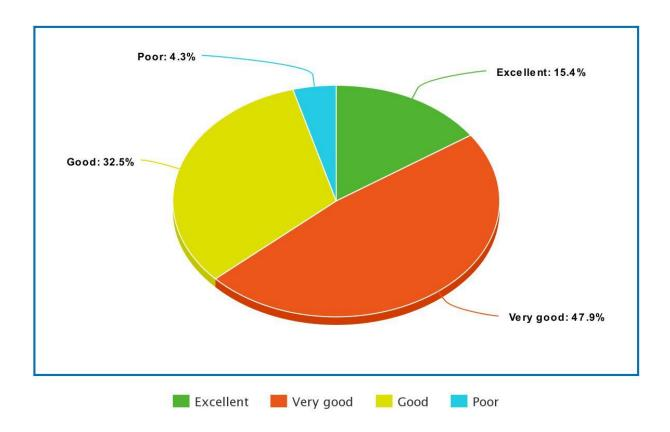
Feedback regarding College

- Poor: 17.9% Foor: 17.9% Foor: 17.9% Foor: 17.9% Foor: 17.9% Foor: 17.9% Foor: 13.7% Very good: 32.5% Foor: 13.7% Very good: 32.5% Foor: 13.7% Foor: 13
- D. Condition of the Canteen

- Excellent: 13.7%
- Very good: 32.5%
- Good: 35.9%
- Poor: 17.9%

Feedback regarding College

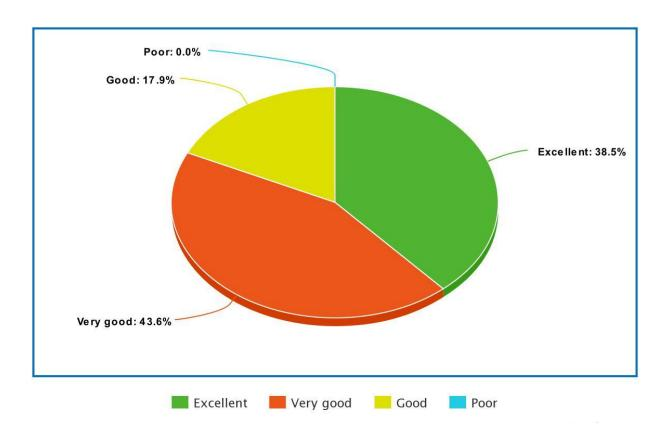
E. Condition of the sanitary system



- Excellent: 15.4%
- Very good: 47.9%
- Good: 32.5%
- Poor: 4.3%

Feedback regarding College

F. Opportunities for extra-curricular activities



- Excellent: 38.5%
- Very good: 43.6%
- Good: 17.9%
- Poor: 0.0%